

Contents

Colour in 3

Maze 4

Colour in 5

Dot to dot 6

Word search 7

Doodle page 8

Follow the line 9

Colour in 10


Spot the difference 11



Maze

Help this student make their way through the maze to get to school!











Dottodot

Connect the dots to complete the picture. Then, colour it in!





Word search

Find the words on the list that are hidden in the puzzle. The words can be left to right, up and down, or diagonally.

M	L	I	Н	A	В	U	L	R	N	Т	S	Е	В
A	I	R	0	Е	Н	A	N	Е	R	S	S	A	С
С	Н	0	M	Е	S	С	С	I	F	F	С	S	Н
U	L	Т	Е	Т	I	N	S	K	F	P	0	0	M
С	A	Α	W	Е	L	K	I	Y	P	0	Α	U	Α
M	Α	L	0	P	G	A	Е	M	С	Α	R	S	Т
С	S	U	R	L	N	K	С	0	Е	S	С	M	Н
Т	С	С	K	U	Е	Е	W	0	I	С	L	K	S
Α	I	L	0	U	С	L	A	S	S	R	0	0	M
R	Е	Α	Α	K	Т	S	T	U	D	Y	M	Т	W
Н	N	С	I	L	S	Е	K	L	L	N	С	L	0
L	С	С	Α	N	Т	Е	0	L	L	S	L	0	W
Α	Е	S	С	В	I	S	M	S	N	Α	Н	Α	Н
Н	Е	С	U	0	P	Ε	N	С	I	L	Ε	N	U

CALCULATOR

BACKPACK

STUDY

SCIENCE

CLASSROOM


ENGLISH

PENCIL

HOMEWORK


UNIFORM

MATHS



Follow the line


Find out who the backpack belongs to.






Spot the difference

Can you spot five differences between these two pictures?





- in Witherslack Group
- **y** @WitherslackGrp ■